Yamaguchi City Garbage and Recycling Guidelines

Garbage collection days and locations are determined by type of waste and area of residence.

Check with your apartment management office for garbage disposal locations.

Refer to the "Yamaguchi City Garbage Collection Calendar" at your collection point to confirm collection days, and set out your garbage by 8:30 AM.

These symbols are used on the Garbage Collection Calendar to indicate the type of waste on each collection day. Refer to the symbols on the calendar to determine when you can dispose of each type of garbage at your local collection point.





(P)



1Remove

the cap

and label







Paper

Sort into five categories: OPaper Containers and Packaging ONewspapers OCardboard OPaper Cartons OMiscellaneous Paper

Bind each type together with paper string as shown. Paper cannot be disposed of in plastic bags or cardboard boxes. Soiled paper or cardboard should be disposed of as combustible waste.

BCardboard

Paper Containers and Packaging **Paper containers and wrapping** Paper cups Paper bags and wrapping paper



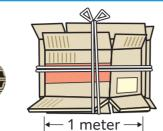


■ Bind each type together with string as shown, or place them in a paper bag and tie the top so the contents cannot spill out.



2Newspapers Including inserts, flyers, and newsletters





Remove any attached staples, packing tape, or plastic when possible.

Large boxes should be folded down to be about 1 meter in length.

Notebooks and notepads

6Miscellaneous Paper

Magazines and books Catalogs, brochures, and booklets

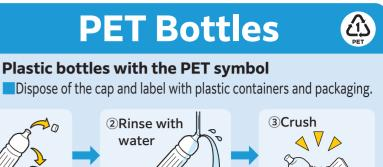














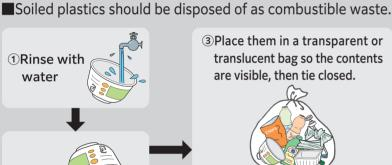
Cans



Plastic Containers and Packaging

Plastic containers and packaging materials

■Plastic containers and packaging can be disposed of in this category even if they don't have the symbol to the left.



③Place them in a transparent or translucent bag so the contents are visible, then tie closed.

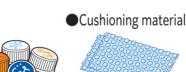


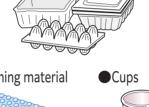




and labels











2 Rinse with water





Combustible Waste

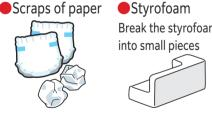
Use only the designated combustible waste bags. Designated combustible waste bags can be bought in stores.

Secure the top of the bag tightly before disposing. Cut oversized items into 50 cm pieces and place them in the bag.

















Chunks of wood, grass, and wooden items







Non-combustible Waste

Smaller items should be placed in clear or translucent bags so the contents are visible.

Items larger than 1 meter cannot be disposed of at the collection point. Please apply for door-to-door collection or bring them to the city's non-combustible garbage facilities.







Light bulbs

and LEDs



Drying agents and





Empty the contents and place them in a separate bag.

Broken glass and other dangerous items



Place them in a bag and write "キケン"



1)Remove the lid

from metal bottles

Metals and Small Appliances

Smaller items should be placed in clear or translucent bags so the contents are visible.

Items larger than 1 meter cannot be disposed of at the collection point. Please apply for door-to-door collection or bring them to the city's non-combustible garbage facility.

Large metal









Golf clubs











Small Appliances Collection Box Small home appliances not exceeding 40 cm x 20 cm can also be placed in small appliances collection boxes.

[Locations] · Recycle Plaza · Yamaguchi City general branch offices Regional community centers (except annexes)

*Only during operating hours



Items that Cannot be Disposed of at Regular Collection Points Hazardous Waste2

These items should be disposed of in the specialized containers

inside general city branch offices and regional community centers.

Hazardous Waste 1

These items should be disposed of in the specialized containers outside of general city branch offices and regional community centers.

Spray cans, gas canisters

1Remove the lid

If broken, place in a

bag

Fluorescent tubes

of oversized waste (Japanese only)

②After using up the contents, pierce 💆 the spray cans and gas canisters outdoors in a well-ventilated area away from any open flames











Items That Cannot Be Collected



Home Appliance Recycling

■When disposing of air conditioners (including outdoor units), TVs, refrigerators/freezers, and washing machines/clothes dryers, you must pay a recycling fee.

Check the Yamaguchi City website for disposal instructions.



Computer Recycling

■Place computers and displays in a small appliance collection box or bring them to the main Recycling

For home pickup, check the Yamaguchi City website.





Oversized Waste

Combustible waste that does not fit in the designated combustible waste bags. Non-combustible waste, metals, and small appliances with one or more sides exceeding 1 meter in length. Please bring oversized waste to a city garbage facility or apply for door-to-door collection.

Each item is subject to a processing fee based on size and weight. 083-941-0053 Request door-to-door collection

Place them in the

designated container



Items with Different Disposal Requirements Items in opaque bags or cardboard boxes.

Items with contents inside.

mobile batteries,

Place them in the



Items Requiring Disposal by Specialized Contractors (Fee Applies) Dehumidifiers, coolers,

using CFCs. Oil heaters. Paint and waste oil.

and other products



Garbage Information Line (Japanese only)

(Hours: Weekdays, 8:30 AM - 5:15 PM)

Information about garbage sorting methods

https://www.city.yamaguchi.lg.jp /site/gomisigen/

